Ś TRONIC CABINI

electronic cabinets

MEDICAL SYSTEM SERIES PRODUCTS

Quality comes first. reputation comes first. Pursue excellence. lead the fashion.

Medical System Series Products

Medical System

1、Safety Guidance Area

Reception counter

2. Storage and Organization

12-22

DIGICIO

Treatment Cabinet

Medical Waste Management Cabinet IV Fluid Storage Cabinet Western Medication Rack/Shelf Staff Locker Traditional Chinese Medicine Cabinet

3、Protection Space

Treatment Bed Diagnostic Examination Bed Patient Companion Chair

Safety Affinity stress-relief consultation window. Nurse Station 州道 护士站 Marsa Station

Guidance Area





Medical Information Desk

"The Guidance Desk, also known as the Directional Assistance Desk or Inquiry Desk. primarily serves as a workstation to guide patients to the relevant departments for medical care. It provides consultation and direction for patients and represents the face of the hospital, symbolizing the hospital's comprehensive capabilities."

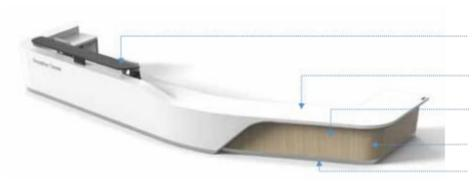
Information Desk

Product Specifications



Nurse Station

"The Nurse Station is where nurses perform their duties. At this location, they convey and carry out doctors' orders, monitor and document patients' progress, handle patients' emergency calls, regulate unauthorized personnel, and accommodate visitors."





Triage Desk

"The Triage Desk is a service station established at the entrance of each outpatient department. Its primary functions include managing queues, handling ticketing, and addressing doctor-related inquiries. At some desks, nurses assist doctors with auxiliary treatments and handle preparatory procedures prior to examinations.

Gain a more intuitive understanding of the Information Desk products.

Elevated Reception Desk Strategically designed to ensure the privacy of medical staff while optimizing form and documentation processing.

Streamlined Communication Desk

Crafted for unhindered, face-to-face interactions, underlining the ethos of equitable patient-medical staff communication.

Integrated Wheelchair Accessibility

A testament to Aurora Group's commitment to inclusivity, catering to the needs of wheelchairbound visitors.

Safety-Centric Broad Curved Design

A hallmark design ensuring utmost safety and fostering a sense of trust between healthcare providers and patients.

Premium Stainless Steel Baseboard

Synonymous with the Aurora Group's dedication to aesthetics, long-term durability, and easy maintenance, exhibiting resistance against rusting.

Concealed Cable Management Quick-Detach Maintenance Door Design with Spacious Internal Cable Routing

Under-Desk Storage Cabinet

Versatile Modular Components including CPU Holder, Printer Shelf, and Triple Drawei



Reception counter Outpatient Hall



| NAME | Reception | counter |
|------|-----------|---------|
| NO. | SMT-D-001 | |

"Less is more" philosophy, minimalist white marble covers the entire counter, surrounded on all sides to enhance service efficiency and improve the patient's medical experience.



NO. SMT-D-003

"Diagonally cut marble countertop, featuring DNA helix elements and a visually pleasing golden curve; the top's asymmetric design breaks away from monotony."



| Reception | counter |
|-----------|------------------------|
| SMT-D-005 | |
| | Reception SMT-D-005 |

Symmetrical high-counter design broadens the consultation area on both sides; the lower counter facing the entrance ensures an excellent reception experience."



NAME Reception counter NO. SMT-D-002

"An overall V-shaped visual design, symbolizing the hope of overcoming illness soon. From a bird's-eye view, it resembles the posture of wings in flight."



NAME Reception counter SMT-D-004 NO.

"Independent green space planning, bringing nature into the hospital, enhancing the atmosphere with vitality, and alleviating the stress of both patients and medical staff."





"Integrated with state-of-the-art digital displays, facilitating visual information retrieval."



| | ption count | er |
|---------------|-------------|----|
| NO. SMT-D-007 | D-007 | |

1. (Interaction/Filling Area): Up to 400mm wide, narrowing the distance between patients and medical professionals; Vertically, it can accommodate up to five A4 sheets, making form-filling effortless.

2. (Work Area): With an inward-curved design, the maximum depth is 550mm, providing space for office computers, keyboards, and standard office tools, maximizing workspace.

3. (Low Counter Interaction Area): Wheelchair-accessible, with a width of 1080mm, approaching the width of negotiation tables, offering comfortable seating for medical consultations.

4. (LED Light Source): Guiding indicator lights that illuminate when powered on.



Wheelchair Seating/Standing Service Space. 2. "Smooth Rounded Edges and Corners, Caring for Patient Safety, Minimizing Risks of Bumps and Injuries. 3. "Streamlined Elements, Enhancing Visual Extension and Spatial Fluidity."

Reception counter Nurse Station, Inpatient Ward



| NAME | Reception | Counter |
|------|-----------|---------|
| NO. | SMT-D-009 | |
| | | |

The inspiration is drawn from the angels in white. White medical marble is used as the primary color for the countertop, and the front is designed in a V-shaped cascade, giving it the appearance of angel wings when viewed from afar.

L-Shaped Reception Counter




- -Shaped Reception Counter






NO. SMT-D-010

"Crafted in the style of Nordic minimalism, imbued with the vitality of nature, it imparts a warm and elegant atmosphere to the space, providing a sense of warmth and comfort."




"Small vial-shaped design. Natural white marble with distinctive patterns as the main tone, complemented by the lines of natural wood grain, giving the design a threedimensional quality."



| NAME | Reception | Counter |
|------|-----------|---------|
| NO. | SMT-D-012 | |

"Concept: Natural Elements of Mountains and Waters. One mountain, one body of water, one strength, one gentleness, one straight line, one curve—creating a **07** condensed representation of natural scenery, instilling a sense of healthy and sunny hope."



"Green leaves symbolize the birth of new life, offering warmth and vitality, relaxing the mind, and enhancing the effectiveness of treatment."

U-Shaped Reception Counter



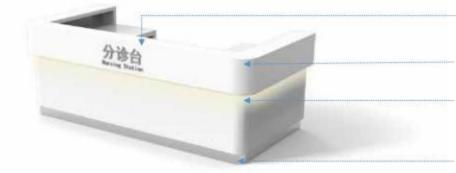
| 护士编 | |
|-----|---|
| | |
| | è |
| | ~ |

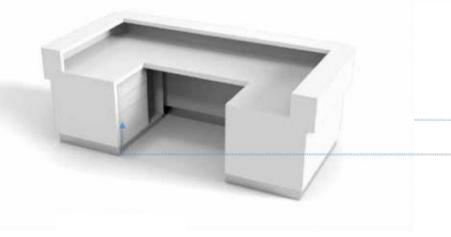


Simplified Universal Style, Enhanced Space Integration Customizable Size Specifications to Meet Tailored Requirements Human-Centric Design, Dedicated Wheelchair Space Module with a Net Depth of 130mm Robust Internal Cable Management Capability

Reception Counter Triage Counter

U-Shaped Triage Counter





Elevated Counter

"Protecting the privacy of healthcare personnel and facilitating document completion."

Curved Corners

"The curved design aims to ensure the safety of both medical staff and patients."

Concealed LED Light Strips

"Used for decoration, highlighting the exterior design."

Stainless Steel Kick Plate

"Possesses characteristics of aesthetics, durability, ease of cleaning, and resistance to rust."

Concealed Cable Management

Quick-Detach Maintenance Door Design with Spacious Internal Cable Routing

Under-Desk Storage Cabinet

Versatile Modular Components including CPU Holder, Printer Shelf, and Triple Drawer



NO. SMT-D-009

-Shaped Triage Counter



L-Shaped Triage Counter



NO. SMT-D-009



NO. SMT-D-009



NO. SMT-D-009

Placement Location: Outpatient Department or Secondary Waiting Area

Model Selection: L-Shaped, Straight, U-Shaped

Customizable Size

Specifications



NO. SMT-D-009

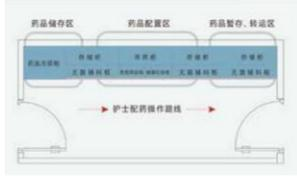
2

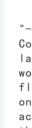
Storage and Organization "Safe and Clear Storage Planning"



TreatmentPreparation Room

"The treatment preparation room is an area where healthcare personnel prepare for treatments before administering them to patients. It is primarily used to store medications, prepare medication solutions, and store sterile pharmaceuticals. Different spaces may have varying planning and layouts."



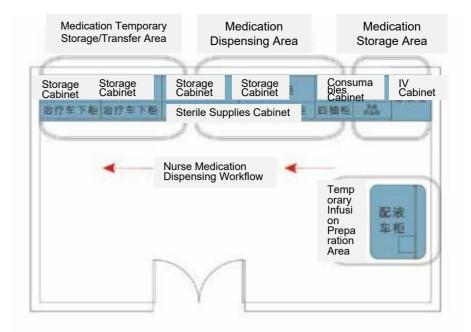






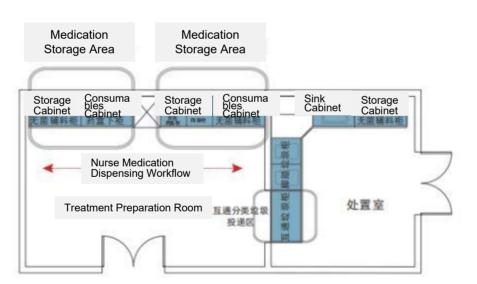
"-" -Type Spatial Layout Planning Compared to compact space planning, a single-row layout planning aligns with the operational workflow. It offers a straightforward and flexible modular combination approach that not only saves space but also facilitates quick access to the required medications and items for the nursing staff.





Compact Type: Straight-line Spatial Layout

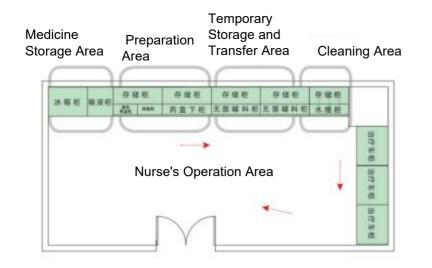
The treatment room, as a nurse-dedicated space with high-frequency use, requires close attention to nurse habits and convenience needs. In addition to the conventional infusion counter, an independent infusion cart can also support the entire infusion process. In a relatively compact space, it meets the flexible infusion needs at multiple points, reducing interference from multiple personnel during infusion. This creates a treatment preparation space that prioritizes 'efficiency,' 'convenience,' and 'safety.'



Interconnected. Linear Spatial Layout

The overall layout planning of the treatment preparation room should meet the requirements of clean and contaminated zones. The disposal room is adjacent to the treatment room, with interconnected waste bins placed between them. This facilitates nurses in the treatment room to segregate and dispose of medical waste, while the disposal room handles recycling. Through a well-thought-out layout, the probability of cross-infection within the hospital is reduced, thus meeting infection control requirements.





Open Layout. Linear Space Arrangement

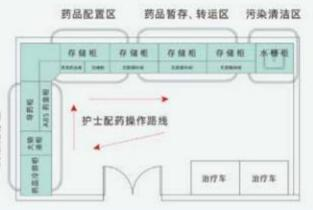
Treatment preparation rooms need to make full use of space for rational storage. Categorize and store items such as medications and medical supplies separately. Disposable and non-disposable items should be stored separately. Sterile and non-sterile items should also be separated. Different placement positions can be arranged according to the frequency of item usage. Labeling should be set up for the convenience of nurses.

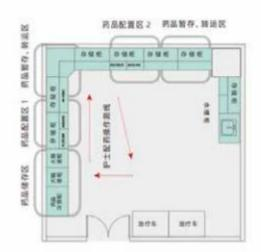
药品储存区

L-shaped Layout

For spacious areas, the L-shaped layout allows for more efficient utilization of space, aligning with a three-point linear workflow plan, minimizing nurses' movement, and reducing workload. The cabinet surface adopts electrostatic spraying technology with an antibacterial powder coating, providing features such as antibacterial, corrosion resistance, acid and alkali resistance, and wear resistance. The overall design eliminates handles, preventing hygiene blind spots, ensuring easy cleaning, and enhancing durability. Equipped with high-quality sensor faucets, touch-free for easy cleaning and infection prevention in one step.







U-shaped Layout Planning:

The U-shaped layout planning aligns with operational workflows, catering to the daily work patterns of medical staff. It can meet the requirement of multiple simultaneous intravenous fluid preparations for nurses without adding repetitive workflow. An independent cleaning area ensures a sterile and clean intravenous fluid preparation environment.



The medication room is generally located near the treatment area. The spatial layout is rigorous, distinguishing between clean, semi-contaminated, and contaminated zones. It is an integral part of daily surgical treatment, primarily handling tasks such as wound cleaning, medication changes, item and drug placement, clear labeling, and strict adherence to aseptic procedures.





Reference labels

中柜照明装置 Middle cabinet lighting

medication room



层板按弹拆装结构 Detachable bottom panel



品质静音铰链 Premium silent hinge



Disposal Room

The disposal room is a dedicated space for handling bodily fluids, blood, secretions, and drainage from patients of various conditions. Proper waste categorization in the disposal room is of utmost importance. Household waste, medical waste (infectious and noninfectious), and recyclables must be stored separately for easy identification. The disposal area should be equipped with sterilization cabinets, sinks, sensor-based trash bins, and other facilities to enable on-site, rapid, and thorough elimination of sources of contamination, significantly reducing the risk of infection transmission.





不锈钢水槽 无菌院感选材 感应式垃圾桶 无接触式投放 Stainless sink - sterile hospitalization Garbage bin with sensor contactless throwing



脚踏式垃圾桶 避免二次污染 Pedaled garbage bin - prevent secondary contamination





White

Treatment Cabinet Product Details

"Gain a More Visual Understanding of the Treatment Cabinet Products





blue, white mixed color



Stainless steel



| NAME | Treatment Cabinet |
|-------|-------------------------------|
| COLOR | Blue and White Color Splicing |
| NO. | SMT-Z-002 |
| SISE | 1800mm*1200mm*430mm |

Treatment Cabinet Without Doors

NAME

COLOR

NO.

SISE

Grey

SMT-Z-003

1800mm*860mm*430mm



| NAME | Medical Cabinet (Low Cabinet) |
|-------|-------------------------------|
| COLOR | Blue and White Color Splicing |
| NO. | SMT-Z-005 |
| SISE | 900mm*860mm*430mm |
| | |



| Medical Cabinet (Low Cabinet) |
|-------------------------------|
| Blue and White Color Splicing |
| SMT-Z-007 |
| 900mm*430mm*430mm |
| |



| NAME | Treatment Cabinet Without Doors |
|-------|---------------------------------|
| COLOR | Grey |
| NO. | SMT-Z-004 |
| SISE | 1800mm*1200mm*430mm |
| | 1800mm*1200mm*4301 |







| NAME | Medical Cabinet (Low Cabinet) |
|--------|-------------------------------|
| COLOR | Blue and White Color Splicing |
| NO. | SMT-Z-006 |
| SISE 9 | 00mm*1200mm*430mm |



| NAME | Medical Cabinet (Low Cabinet) |
|-------|-------------------------------|
| COLOR | Gray/Mixed colors |
| NO. | SMT-Z-008 |
| SISE | 900mm*860mm*430mm |



| NAME | Medical Cabinet (Low Cabinet) |
|-------|-------------------------------|
| COLOR | Gray/Mixed colors |
| NO. | SMT-Z-010 |
| SISE | 900mm*1800mm*430mm |



| NAME | Medicine Cabinet |
|-------|-------------------------|
| COLOR | Stainless Steel Materia |
| NO. | SMT-Z-011 |
| SISE | 1800mm*860mm*430mm |
| | |



| NAME | Medicine Cabinet |
|-------|-------------------------|
| COLOR | Stainless Steel Materia |
| NO. | SMT-Z-013 |
| SISE | 1800mm*1200mm*430mm |



| NAME | Medicine Cabinet |
|-------|-------------------------|
| COLOR | Stainless Steel Materia |
| NO. | SMT-Z-012 |
| SISE | 1800mm*860mm*430mm |



| NAME | Medicine Cabinet |
|-------|-------------------------|
| COLOR | Stainless Steel Materia |
| NO. | SMT-Z-015 |
| SISE | 1800mm*860mm*430mm |
| | |



| NAME | Medicine Cabinet |
|-------|-------------------------|
| COLOR | Stainless Steel Materia |
| NO. | SMT-Z-014 |
| SISE | 1800mm*860mm*430mm |
| | |



| NAME | Medicine Cabinet |
|-------|-------------------------|
| COLOR | Stainless Steel Materia |
| NO. | SMT-Z-017 |
| SISE | 1800mm*860mm*430mm |



| NAME | Medicine Cabinet |
|-------|-------------------------|
| COLOR | Stainless Steel Materia |
| NO. | SMT-Z-016 |
| SISE | 1800mm*860mm*430mm |



| NAME | Medicine Cabinet |
|-------|-------------------------|
| COLOR | Stainless Steel Materia |
| NO. | SMT-Z-018 |
| SISE | 1800mm*860mm*430mm |

医药污物处理柜

更加直观的了解污物处理柜产品



| NAME | Double-Sided Contaminant Handling Cabinet |
|-------|--|
| COLOR | Blue and White Color Splicing |
| NO. | SMT-W-001 |
| SISE | 900mm*860mm*430mm |



| NAME | Contaminant Handling Cabinet |
|-------|-------------------------------|
| COLOR | Blue and White Color Splicing |
| NO. | SMT-W-002 |
| SISE | 900mm*430mm*430mm |



更加直观的了解治疗车柜、配液车柜产品



| NAME | Treatment Cart Cabinet |
|-------|------------------------|
| COLOR | SMT-Z-001 |
| NO. | 2000mm*800mm*640mm |



The "Waste Handling Cabinet" is primarily used for the sorting and storage of medical waste. It is suitable for shared walls between treatment rooms and disposal rooms. It is used in conjunction with the back frame cabinet in the treatment preparation room.

In the treatment preparation room's liquid distribution area, there is a footoperated design for convenient waste disposal during the liquid distribution process, helping to prevent cross-contamination. The stainless steel pedal design makes it easy to clean and resistant to rust.

Both sides can flexibly handle waste sorting, and the disposal room can handle recyclable and transferable waste.





"Infusion Cart Cabinet." This term covers the main functions of the cabinet, including medication storage, infusion preparation, temporary medication storage, and waste disposal. It also highlights its mobility and suitability for various settings. If you need further assistance or more specific translations, please feel free to ask.



| NAME | Infusion Cart Cabinet |
|-------|-----------------------|
| COLOR | SMT-P-001 |
| NO. | 1600mm*1000mm*700mm |

InfusionCabinet

Gain a more intuitive understanding of the Infusion Cabinet product

Sink Cabinet

"Gain a more intuitive understanding of the Sink Cabinet product"



Thoughtfully designed details

The plastic boxes are removable for easy cleaning and wiping.

There are two sizes available:400W*600D*100H; 400W*600D*200H, which can be selected based on the size of the medications. The boxes can be placed either flat or at an angle for convenient viewing and usage of the medications.

| NAME | Sink Cabinet |
|-------|-------------------|
| COLOR | Mixed color |
| NO. | SMT-S-001 |
| SISE | 900mm*860mm*600mm |



| NAME | Infusion Cabinet |
|-------|------------------|
| COLOR | Blue and white |
| NO. | SMT-S-001 |
| SISE | 1800mm*430*430mm |



| NAME | Infusion Cabinet |
|-------|--------------------|
| COLOR | Blue and white |
| NO. | SMT-S-002 |
| SISE | 1800mm*860mm*430mm |



| NAME | Sink Cabinet |
|-------|-----------------------|
| COLOR | Stainless steel model |
| NO. | SMT-S-002 |
| SISE | 900mm*430mm*430mm |





| NAME | Sink Cabinet |
|-------|-------------------|
| COLOR | Mixed color |
| NO. | SMT-S-003 |
| SISE | 900mm*430mm*430mm |

Cleaning Cabinet



(Stainless Steel Single-Door Cleaning Cabinet, Double-Door Cleaning Cabinet)

Name: Steel Cleaning Cabinet, Stainless Steel Cleaning Cabinet

Colors: White, Gray-White, Stainless Steel Material: Cold Rolled Steel Plate, Stainless Steel

Lock: Steel Locks



Stainless steel hooks, made of stainless steel material, strong in weight capacity and resistant to rust.



The sink cabinet features a leakage trough and a collection trough, which are designed to collect water from mops, making it convenient to use.

The products in the Storage Space series can be flexibly combined.





PLAN A

PLAN B



1800mm*400mm*400mm





SISE



PLAN C

Wardrobe - Various Configuration Options

The wardrobe can be freely selected and matched according to the size of the dressing room and the arrangement of personnel, ensuring the right fit to meet specific needs.

Dressing Room

Starting from the users' needs, the dressing room space includes various specifications and forms such as wardrobes, shoe cabinets, and shoe changing benches.

It also features thoughtful items like clothes hanging rods and fulllength mirrors, creating a neat and orderly dressing space. With a full range of storage products, it provides a one-stop solution for diverse spaces such as medical facilities and offices.








As the primary users of hospital work areas, the needs of medical staff should be respected and fulfilled. A clean and minimalist design for the dressing room provides medical personnel with an efficient, focused, and orderly changing environment.

Wardrobe Product Details




Secure Locking Mechanism

The wardrobe features specialized locking mechanisms, ensuring high security as the locks are not interchangeable, enhancing the safety aspect.

Aluminum Alloy Handle

The aluminum alloy handles are designed to be smooth and delicate, offering a high level of aesthetic appeal. They are corrosion-resistant, easy to clean, and crafted to prevent scratching the hands.





Adjustable Shelves

The cabinet's movable shelves can be adjusted in height according to the items stored, offering high flexibility.

Exceptionally Strong Load Capacity

The testing of the individual shelves demonstrates their exceptional loadbearing capacity, ensuring safe storage. The shelves are sturdy and durable, contributing to a long lifespan of the cabinet.





| NAME | |
|-------|--|
| COLOR | |
| NO. | |
| SISE | |

| NAME | Three-Doo |
|-------|------------|
| COLOR | White |
| NO. | SMT-G-002 |
| SISE | 900*500*18 |
| | |



| NAME |
|-------|
| COLOR |
| NO. |
| SISE |
| |

| Double-Door | Wardrobe |
|--------------|----------|
| White | |
| SMT-G-001 | |
| 900*500*1800 | |




or Wardrobe

00

| Six-Door | Wardrobe |
|------------|----------|
| Green | |
| SMT-G-003 | |
| 900*500*18 | 300 |

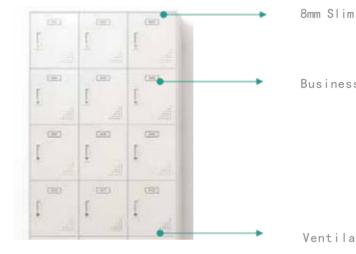
Shoe Cabinet, Shoe Changing Cabinet

The selection of shoe cabinets and shoe changing cabinets can be customized based on the size of the dressing room and the arrangement of personnel, ensuring they meet specific requirements and needs.



As the main users of the hospital work area, the needs of medical personnel should be respected and met. A clean and simple dressing room design provides medical staff with an efficient, focused, and orderly environment for changing.

Shoe Cabinet



Shoe Changing Cabinet



The cushion design is innovative, featuring an R25 arc shape that creates a more natural and fluid visual effect.

The bench offers a variety of combination forms, such as U-shape, straight line, L-shape, Z-shape, and others, providing flexibility in layout and design to suit different spaces and preferences.

The bench is designed for easy maintenance and hygiene: it features a faux leather-covered seat that is antibacterial and easy to clean, meeting the requirements for a hygienic environment in medical settings.

The design incorporates divided storage, offering organized space. The varying heights of compartments cater to different shoe types, facilitating 36 orderly temporary storage.

| Edge Frame | |
|---------------|---|
| s Card Holder | The cabinet is highly efficient in its use, featuring 15 compartments to accommodate up to 15 users simultaneously. |
| tion Holes | The doors are designed for convenience, equipped with a magnetic suction feature that makes opening and closing the cabinet doors easy and effortless. |

Medicine Rack





| NAME | Single-Sided Rail- less Medicine Rack |
|-------|--|
| COLOR | Blue and White |
| NO. | SMT-X-001 |
| SISE | 1800mm*850mm*425mm |
| 0.01 | |





| NAME | Open-Style Medicine Cabinet |
|-------|--------------------------------|
| COLOR | Blue and White |
| NO. | SMT-X-005 |
| SISE | 2000mm*1200mm*850mm |
| | |



| NAME | Single-Sided Rail- less Medicine Rack |
|-------|--|
| COLOR | Blue and White |
| NO. | SMT-X-002 |
| SISE | 2000mm*850mm*425mm |



| NAME | Double-Sided Rail- less Medicine Rack |
|-------|--|
| COLOR | Blue and White |
| NO. | SMT-X-004 |
| SISE | 2000mm*850mm*850mm |



| NAME | Medicine Cabinet |
|-------|---------------------|
| COLOR | Blue and White |
| NO. | SMT-X-006 |
| SISE | 2000mm*1200mm*850mm |
| | |

Traditional Chinese Medicine Cabinet





Secure Locking Mechanism

The wardrobe features specialized locking mechanisms, ensuring high security as the locks are not interchangeable, enhancing the safety aspect.

Aluminum Alloy Handle

The aluminum alloy handles are designed to be smooth and delicate, offering a high level of aesthetic appeal. They are corrosionresistant, easy to clean, and crafted to prevent scratching the hands.



Divider Segments

Multiple Drawer Dividers for Fine Storage Layout, One Drawer with Multiple Compartments, Facilitating Categorization and Management of Medications

When viewed from the side, the front surface has a standard level of flatness, and the drawers close tightly.

Product Details



Smooth Surface



Material and Color Options Available for Selection





| - | | - | - | | | | \mapsto | н | н | н | H | - | - | - | - | - | - |
|---|------|---|---|---|---|-----|-----------|----|---|---|-----------|---|---|---|---|---|---|
| - | - | - | - | - | - | +-+ | ••• | | | | \mapsto | - | | - | - | | - |
| - | - | - | - | - | - | | •-• | •• | | | | - | - | - | - | - | - |
| - | 1000 | | - | - | 9 | - | | - | | - | \vdash | - | - | - | | - | - |
| 9 | - | - | - | - | - | +-+ | 1 | | - | 1 | 3 | - | - | - | - | - | - |

| NAME | Thirty-Drawer | | | | |
|-------|------------------------------|--|--|--|--|
| COLOR | Available in Three Colors | | | | |
| NO. | SMT-Z-001 | | | | |
| SISE | 995mm*900mm*500mm | | | | |



| NAME | Twenty-Seven Drawers |
|-------|------------------------------|
| COLOR | Available in Three Colors |
| NO. | SMT-Z-003 |
| SISE | 995mm*900mm*500mm |
| | |



| NAME | Thirty-Five Drawers |
|-------|------------------------------|
| COLOR | Available in Three Colors |
| NO. | SMT-W-004 |
| SISE | 995mm*900mm*500mm |
| | |

| | | 1 | • | | |
|---|---|---|---|---|---|
| - | - | - | - | - | - |
| - | - | - | - | - | - |
| - | - | - | - | - | - |
| - | - | - | - | - | - |
| - | - | - | - | - | - |
| - | - | - | - | - | - |
| - | - | - | - | - | - |
| | | | | | |

| NAME | For |
|-------|------|
| | Cab |
| COLOR | Ava |
| | Col |
| NO. | SMT- |
| SISE | 195 |

| NAME | Fif |
|-------|------|
| COLOR | Ava |
| | Col |
| NO. | SMT- |
| SISE | 195 |
| | |



| NAME | |
|-------|--|
| COLOR | |
| NO. | |
| SISE | |

rty-Five Drawer Top binet

ailable in Three lors

-Z-004

50mm*900mm*500mm

fty Drawers

ailable in Three lors

-Z-005

50mm*900mm*500mm



Sixty Drawers

Available in Three Colors

SMT-Z-006

1950mm*900mm*500mm

Patient Care Space

Adhering to a Human-Centric Design Philosophy

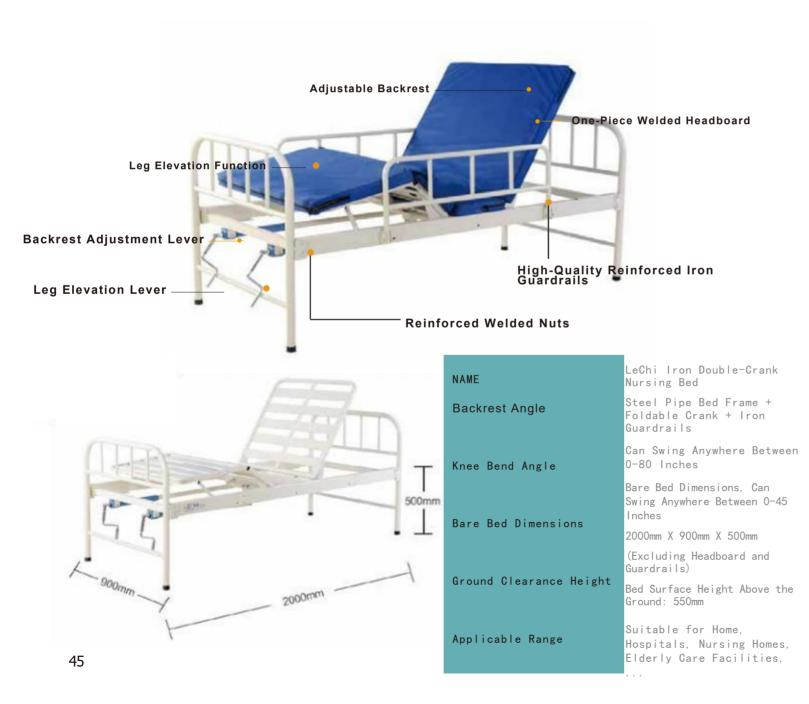


Nursing Bed



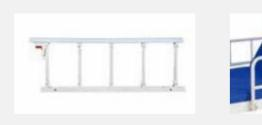


Product Details



| NAME | Single-Crank Nursing Bed |
|-------|-----------------------------|
| COLOR | White / Stainless Steel |
| NO. | SMT-H-002 |
| SISE | 2000mm*900mm*500mm |
| | |





| NAME | Nursing Bed |
|-------|-------------------------|
| COLOR | White / Stainless Steel |
| NO. | SMT-H-001 |
| SISE | 2000mm*900mm*500mm |



| NAME | Double-Crank Nursing Bed |
|-------|-----------------------------|
| COLOR | Double-Crank Nursing Bed |
| NO. | SMT-H-003 |
| SISE | 2000mm*900mm*500mm |
| | |



Bed Rails can be Installed on All of Them

Examination Bed





Perforated Style

| NAME | Examination Bed |
|-------|--------------------|
| COLOR | blue |
| NO. | SMT-Z-003 |
| SISE | 1800mm*600mm*650mm |

| NAME | Examination Bed |
|-------|--------------------|
| COLOR | blue |
| NO. | SMT-Z-004 |
| SISE | 1800mm*600mm*650mm |
| | |

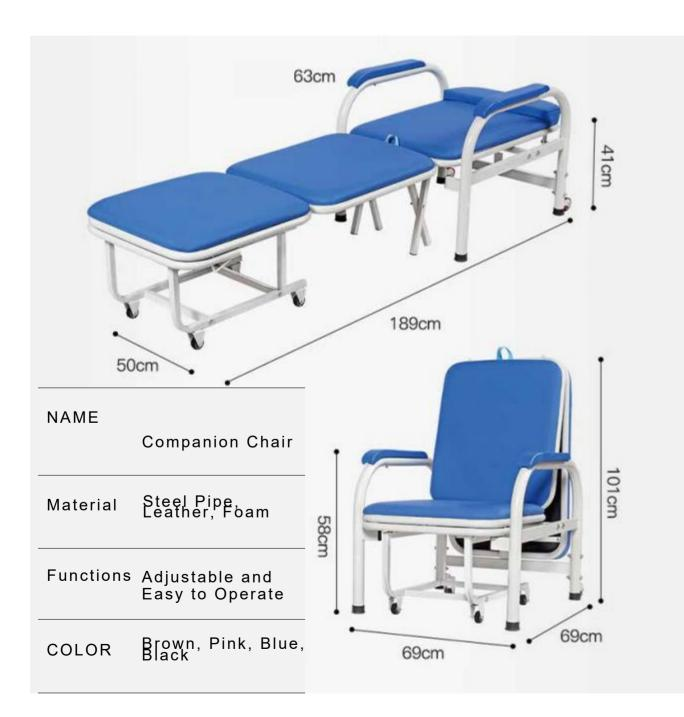
Non-Perforated Style

| NAME | Examination Bed |
|-------|--------------------|
| COLOR | blue |
| NO. | SMT-Z-001 |
| SISE | 1800mm*600mm*650mm |

| NAME | Examination Bed |
|-------|--------------------|
| COLOR | blue |
| NO. | SMT-Z-002 |
| SISE | 1800mm*600mm*650mm |
| | |



Companion Chair





• Color

Product Parameters |

• Three Modes Switchable Lifting and Pulling the Seat Cushion Upwards Allows for Easy Conversion from Seating to Flat

